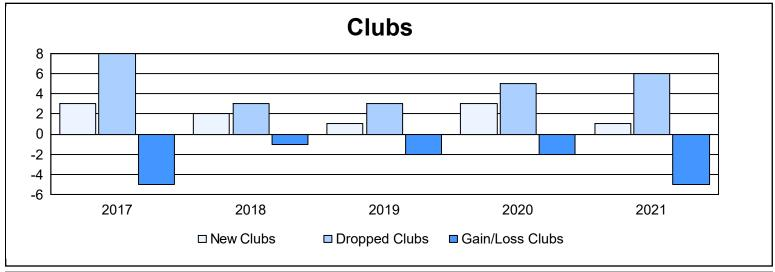
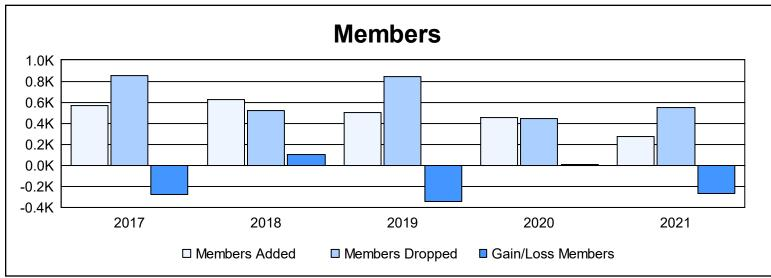
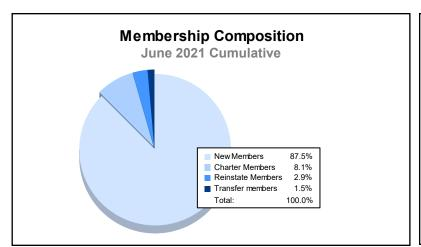
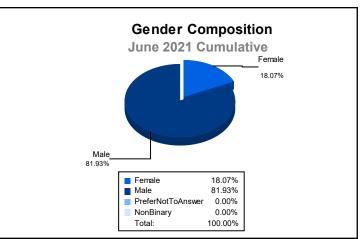
District 356 B As of June 2021 Cumulative

Year	New Clubs	Dropped Clubs	Gain/ Loss Clubs	New Members	Charter Members	Reinstate Members	Transfer Members	Total Member Added	Total Members Dropped	Gain/ Loss Members
2016-2017	3	8	-5	388	127	52	4	571	849	-278
2017-2018	2	3	-1	534	61	21	8	624	521	103
2018-2019	1	3	-2	397	55	34	11	497	846	-349
2019-2020	3	5	-2	322	98	25	6	451	447	4
2020-2021	1	6	-5	238	22	8	4	272	544	-272
Average	2	5	-3	376	73	28	7	483	641	-158









MBR0065 Page 2 of 2 11/15/2021 2:32:49AM